myFutureNC 2024 Attainment Profiles

Elizabeth City

Prosperity Zone Sub-Region Peer County Type: Rural - Metro Local Education Agencies: 1 (2023)

2030 State Attainment Goal: 2 million

Charter Schools: 0 (2023)

2030 Proposed Gates County Attainment Goal: 1,710 (Stretch Goal: 1,739)

vs. 2.5%

State

Population Spotlight

2020 Census: 10,475 2022 Estimate: 10,383 Change: -92

Growth Rate

-0.9% County

\$66.561 Median

Household Income (2022) State: \$67,516

80% Home Owners (2022)

State: 67%

20.9% Child Poverty Rate (2022) **State:** 17.2%

9.8% Opportunity Youth Rate (2022)State: 10.9%

59% Households with

Broadband (2022) **State:** 77%

3.5% Unemployment Rate (2022) **State:** 3.7%

Educational Attainment

Gates County residents ages 25-44, 2022



No Degree .566 72.2%



Have Degree or Credential 602 27.8%

Less than high school High school graduate (including GED)

Some college, no credential

Short-term credential

Associate dearee

Bachelor's dearee

Graduate or

professional degree

41% 25% 8% 11% 5% 5%

Note: Numbers may not add up to 100% due to rounding

Top Opportunities for Growth

These three areas represent the biggest opportunities for Gates County to improve future attainment outcomes.



Adult Learners

25% of Gates County adults 25-44 have some college, no degree, above the rural - metro county average of 17%.



FAFSA Completion

51% of Gates County high school seniors complete the FAFSA, below the rural - metro county average of 58%.



Chronic Absenteeism

33% of Gates County students are chronically absent from school, above the rural - metro county average of 29%.

Promising Attainment Practices

The new Promising Attainment Practices Database is a curated, searchable, and filterable collection of about 250 county, region, and state-level initiatives and programs that directly address various components of the state's attainment challenge. The Database allows local and regional initiative leaders and other stakeholders to identify groups across the state who are developing or operating initiatives designed to boost attainment.

Follow link to discover how Gates County has been meeting local needs:

https://dashboard.myfuturenc.org/promising-attainment-practices/?wdt_search=Gates

In Elizabeth City Prosperity Zone Sub-Region:

72.2%

of postsecondary degrees and credentials conferred by regional institutions are aligned with labor market

Top areas of misalignment:

Transportation, Distribution & Logistics below bachelor's

Health Science below bachelor's

Business Management & Administration bachelor's



needs.

ABOR MARKET ALIGNMEN1

13 Individuals served in an ApprenticeshipNC program in

UNC and NC Community College Outcomes:

632 graduates in 2020

62% of 2016 graduates were employed in NC in 2021

\$33.554 annual average earnings of graduates employed in NC (includes both part-time and full-time jobs)



38% of adults (ages 25-44) in Gates County earned a family sustaining wage, 2022

Gates County is served by:

Northeastern Workforce Development Board Albemarle Commission

UNC System College Enrollment

Curriculum 160 150 140 130 2017 2021 2023

Top 3 Five-Star Jobs in **Elizabeth City Prosperity Zone Sub-**Region

Job Title **Annual Growth** Nurse Practitioners 4% Medical and Health Services 3% Managers Logisticians 2%

Top 3 Employers in Gates County

Employer	Employment Range
Gates County Board Of	Education 250-499
Gates County	100-249
Ashton Lewis Lumber	Co Inc 50-99

NC Community College Enrollment

Curriculum 200 180 160 2018 2020 2022

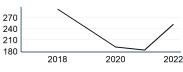
First-time Curriculum Enrollments

50 2018 2020 2022 Basic Skills 10 8 6 2018 2022 2020

Continuing Education

70

60





COLLEGE & CAREER ACCESS

Adult Learners

Elizabeth City Sub-Prosperity Zone post-secondary enrollments in NC Community Colleges, Fall 2022

90 Basic Skills

2.045 Continuing Education

388 Curriculum



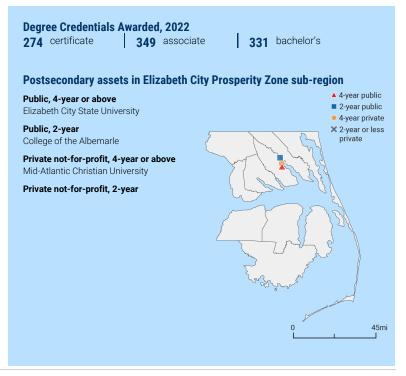
14% of Gates County residents have student loan debt; 0% of debt holders had student loans in default. 2022

Success of Gates County High School Graduates

- 80% of students who enroll persist to their second year versus 79% in peer counties. 2022
- 58% of students who enroll earn a degree or certificate within 6 years versus 56% in peer counties. 2022

Top destinations of all college-goers, Fall 2023

- 204 of all college-goers attended College of The Albemarle
- 39 of all college-goers attended Roanoke-Chowan CC
- 23 of all college-goers attended Pitt CC



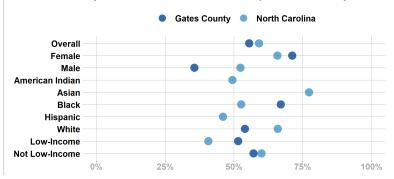
51% of seniors completed the FAFSA in 2023, compared to 62% statewide; 32 more need to complete in 2023 to meet state goal of 80%.

- 59% of graduates reported intentions to enroll in a postsecondary institution versus 68% in peer counties. 2022
- 54% of graduates enrolled in a postsecondary institution within 12 months versus 51% in peer counties. 2022



52% of Gates County students have parents with no college degree (either 2- or 4-year) versus 55% in peer counties.

Postsecondary Enrollment Rates for Select Groups in Gates County, 2022



Note: Outcomes for groups with less than 10 students, <5% or >95% are not displayed.

How students in Gates County traditional schools are doing:

- Gates County has met the goal for Pre-K enrollment. (Goal: 75%). 2023
- 23% of 3-8 graders are earning college-and-career-ready scores (level 4 or 5) in reading, compared to 30% statewide; 428 more needed to meet state goal of 73%. 2023
- 28% of 3-8 graders are earning college-and-career-ready scores (level 4 or 5) in math, compared to 35% statewide; 391 more needed to meet state goal of 86%, 2023
- 87% of 9th graders graduate within four years, compared to 87% statewide; 11 more needed to meet state goal of 95%. 2023
- 33% of students are chronically absent from school, compared to 27% statewide: 335 less needed to meet state goal of 11%, 2023



Gates County has a student-to-school counselor ratio of 203:1 versus **362:1** in peer counties. 2023

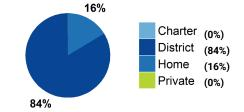


0% of students drop out of high school (0 total students), compared to 2% statewide. 2023

School Choice

1,717 total students were enrolled in K-12 in Gates County in the 2022-23 school year.

Note: This profile focuses on outcomes of students enrolled in district schools



Access to Postsecondary Credits

Students in Gates County completed 702 Career & Technical Education (CTE) credentials (80 (11%) were industry-valued credentials) and 86 concentrations in 2023. The top three CTE concentrations completed include Agricultural, Food, & Natural Resources; Science, Technology, Engineering, & Mathematics; and Human



Less than 10 high school students took at least one AP test (NA) versus 8% in peer counties (2023)



35 high school students participated in Career & College Promise programs (31%) versus **43%** in peer counties (2023)

For more information about each indicator, including data sources and methodology, visit: dashboard.myfuturenc.org/county-data-and-resources/

