

Raleigh-Durham Prosperity Zone Sub-Region Peer County Type: Suburban Local Education Agencies: 1 (2023)

Charter Schools: 3 (2023)

2030 Proposed Johnston County Attainment Goal: 40,244 (Stretch Goal: 40,807)

2030 State Attainment Goal: 2 million

Population Spotlight

2020 Census: 215,991 2022 Estimate: 234,778 Change: 18,787

Growth Rate

County

vs. **2.5%** State Household

77% Home Owners (2022)

State: 67%

14.8% Child Poverty

Rate (2022) **State:** 17.2%

13.9% Opportunity Youth Rate (2022)

State: 10.9%



68%

State: 77%

3.3%

Households with Unemployment Broadband (2022) Rate (2022)

State: 3.7%

Educational Attainment

Johnston County residents ages 25-44, 2022







Have Degree or Credential 29,790 51.8%

Less than high school

9%

\$80.612

Median

Income (2022)

State: \$67,516

High school graduate (including GED)

Some college, no credential

Short-term credential

Associate dearee

Bachelor's degree

Graduate or

professional degree

24% 15% 8% 14% 23% 8%

Note: Numbers may not add up to 100% due to rounding

Top Opportunities for Growth

These three areas represent the biggest opportunities for Johnston County to improve future attainment outcomes.



NC Pre-K Enrollment

32% of Johnston County eligible 4-year-olds are enrolled in NC Pre-K, below the suburban county average of 45%.



Earning College Credit in High School

30% of Johnston County graduates participated in Career & College Promise programs, below the suburban county average of 39%. Also, 7% of high school students took at least one AP exam, below the peer county average of 15%



School Counselors

Johnston County has a student-to-school counselor ratio of 407:1, above the suburban county average of 327:1.

Promising Attainment Practices

The new Promising Attainment Practices Database is a curated, searchable, and filterable collection of about 250 county, region, and state-level initiatives and programs that directly address various components of the state's attainment challenge. The Database allows local and regional initiative leaders and other stakeholders to identify groups across the state who are developing or operating initiatives designed to boost attainment.

Follow link to discover how Johnston County has been meeting local needs:

https://dashboard.myfuturenc.org/promising-attainment-practices/?wdt_search=Johnston

In Raleigh-Durham Prosperity Zone Sub-Region:

76.5%

of postsecondary degrees and credentials conferred by regional institutions are

aligned with labor market needs.

Top areas of misalignment:

Business Management & Administration bachelor's

Health Science below bachelor's Information Technology bachelor's



ABOR MARKET ALIGNMEN

5.347 Individuals served in an ApprenticeshipNC program in

UNC and NC Community College Outcomes:

19.047 graduates in 2020

65% of 2016 graduates were employed in NC in 2021

\$50.028 annual average earnings of graduates employed in NC (includes both part-time and full-time jobs)

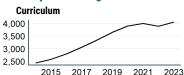


56% of adults (ages 25-44) in Johnston County earned a family sustaining wage, 2022

Johnston County is served by:

Capital Area Workforce Development Board Central Pines Council of Governments

UNC System College Enrollment



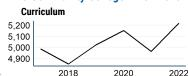
Top 3 Five-Star Jobs in **Raleigh-Durham Prosperity Zone Sub-Region**

Job Title	Annual Growth
Nurse Practitioners	4%
Data Scientists	4%
Statisticians	4%

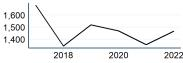
Top 3 Employers in Johnston County

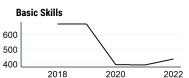
Employer Er	nployment Range
Johnston County Public S	Schools 1000+
Johnston Health	1000+
Industries Lp	1000+

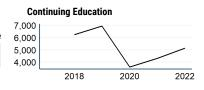
NC Community College Enrollment




First-time Curriculum Enrollments











CAROLINA **DEMOGRAPHY**

myFUTURE NC

COLLEGE & CAREER ACCESS

Adult Learners

Raleigh-Durham Sub-Prosperity Zone post-secondary enrollments in NC Community Colleges, Fall 2022

3,247 Basic Skills

29,217 Continuing Education

9.377 Curriculum



15% of Johnston County residents have student loan debt; 6% of debt holders had student loans in default. 2022

Success of Johnston County High School Graduates

- 84% of students who enroll persist to their second year versus 82% in peer counties, 2022
- 61% of students who enroll earn a degree or certificate within 6 years versus 60% in peer counties. 2022

Top destinations of all college-goers, Fall 2023

- 4,942 of all college-goers attended Johnston CC
- 1,786 of all college-goers attended Wake TCC
- 262 of all college-goers attended Wayne CC

Postsecondary assets in Raleigh-Durham Prosperity Zone sub-region ▲ 4-year public

5,596 associate

Public, 4-year or above

5.278 certificate

North Carolina Central University, North Carolina State University at Raleigh, University of North Carolina at Chapel Hill

Degree Credentials Awarded, 2022

Public, 2-year

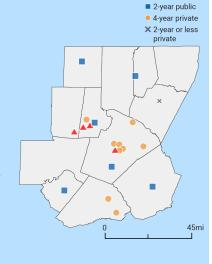
Central Carolina Community College, Durham Technical Community College, Johnston Community College, Piedmont Community College, Vance-Granville Community College, Wake Technical Community College

Private not-for-profit, 4-year or above

Campbell University, Duke University, Heritage Bible College, Meredith College, Saint Augustine's University, Shaw University, Southeastern Baptist Theological Seminary, Southeastern Free Will Baptist Bible College, Watts School of Nursing, William Peace University

Private not-for-profit, 2-year

Louisburg College



16,200 bachelor's

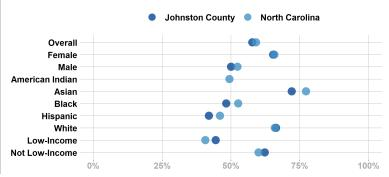
 59% of seniors completed the FAFSA in 2023, compared to 62% statewide; 591 more need to complete in 2023 to meet state goal of 80%.

- 72% of graduates reported intentions to enroll in a postsecondary institution versus 73% in peer counties. 2022
- 56% of graduates enrolled in a postsecondary institution within 12 months versus 57% in peer counties. 2022



50% of Johnston County students have parents with no college degree (either 2- or 4-year) versus 48% in peer counties.

Postsecondary Enrollment Rates for Select Groups in Johnston County, 2022



Note: Outcomes for groups with less than 10 students, <5% or >95% are not displayed.

How students in Johnston County traditional schools are doing:

- 32% of eligible 4-year-olds enrolled in NC Pre-K program, compared to 53% statewide; 417 more needed to meet state goal of 75%. 2023
- 30% of 3-8 graders are earning college-and-career-ready scores (level 4 or 5) in reading, compared to 30% statewide; 9,312 more needed to meet state goal of 73%. 2023
- 33% of 3-8 graders are earning college-and-career-ready scores (level 4 or 5) in math, compared to 35% statewide; 8,859 more needed to meet state goal of 86%. 2023
- 92% of 9th graders graduate within four years, compared to 87% statewide; 106 more needed to meet state goal of 95%. 2023
- 23% of students are chronically absent from school, compared to 27% statewide; 4,602 less needed to meet state goal of 11%. 2023



Johnston County has a **student-to-school counselor ratio** of 407:1 versus 327:1 in peer counties. 2023

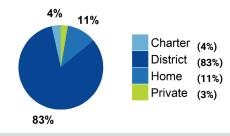


2% of students drop out of high school (297 total students), compared to 2% statewide. 2023

School Choice

44,470 total students were enrolled in K-12 in Johnston County in the 2022-23 school

Note: This profile focuses on outcomes of students enrolled in district schools.



Access to Postsecondary Credits

Students in Johnston County completed 5,471 Career & Technical Education (CTE) credentials (1,297 (24%) were industry-valued credentials) and 2,485 concentrations in 2023. The top three CTE concentrations completed include Agricultural, Food, & Natural Resources; Health Science; and Human Services.



853 high school students took at least one AP test (7%) versus 15% in peer counties (2023).



890 high school students participated in Career & College Promise programs (30%) versus 39% in peer counties (2023).

For more information about each indicator, including data sources and methodology, visit: dashboard.myfuturenc.org/county-data-and-resources/

