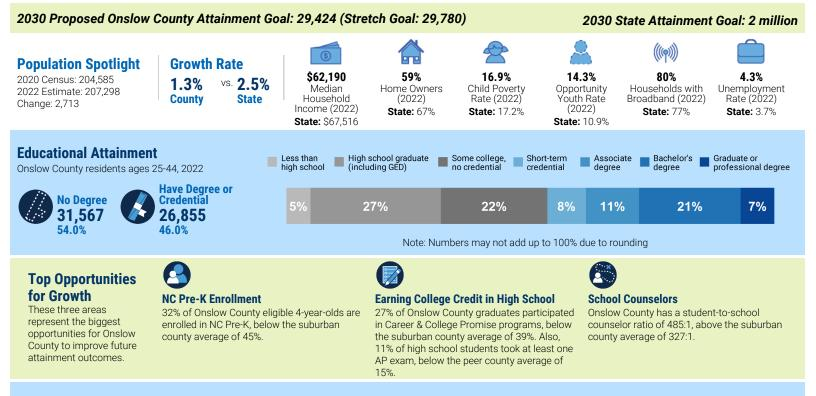
# **Onslow County**



Jacksonville-New Bern Prosperity Zone Sub-Region Peer County Type: Suburban Local Education Agencies: 1 (2023) Charter Schools: 1 (2023)



#### **Promising Attainment Practices**

The new **Promising Attainment Practices Database** is a curated, searchable, and filterable collection of about 250 county, region, and state-level initiatives and programs that directly address various components of the state's attainment challenge. The Database allows local and regional initiative leaders and other stakeholders to identify groups across the state who are developing or operating initiatives designed to boost attainment.

#### Follow link to discover how Onslow County has been meeting local needs:

### https://dashboard.myfuturenc.org/promising-attainment-practices/?wdt\_search=Onslow

## In Jacksonville-New Bern Prosperity Zone Sub-Region:

54.5%

needs.

Top areas of misalignment: Health Science below bachelor's and bachelor's

of postsecondary degrees and credentials conferred by regional institutions are aligned with labor market Business Management & Administration bachelor's Education & Training bachelor's

**ABOR MARKET ALIGNMENT** 

201 Individuals served in an ApprenticeshipNC program in 2020

#### UNC and NC Community College Outcomes:

- 1,967 graduates in 2020
- 56% of 2016 graduates were employed in NC in 2021
- **\$36,955** annual average earnings of graduates employed in NC (includes both part-time and full-time jobs)

**45%** of adults (ages 25-44) in Onslow County earned a **family sustaining wage,** 2022

#### **Onslow County is served by:**

Eastern Carolina Workforce Development Board Eastern Carolina Council of Governments

#### UNC System College Enrollment Curriculum



**Jacksonville-New Bern Prosperity** 

Annual Growth

**Employment Range** 

4%

4%

3%

1000+

1000+

1000+

**Top 3 Five-Star Jobs in** 

Information Security Analysts

**Zone Sub-Region** 

Nurse Practitioners

Web and Digital Interface

**Top 3 Employers in** 

Defense Ex Army Navy & Air

Marine Corps Exchange Service

Onslow County Board Of

**Onslow County** 

Job Title

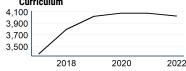
Designers

Employer


Force

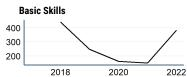
Education

#### NC Community College Enrollment Curriculum



#### First-time Curriculum Enrollments









#### CAROLINA **DEMOGRAPHY**



#### John M Belk Endowment Esyste threader esucation

▲ 4-vear public

2-year public

#### Adult Learners

S

#### Jacksonville-New Bern Sub-Prosperity Zone post-secondary enrollments in NC Community Colleges, Fall 2022

395 Basic Skills

6.666 Continuing Education

2,102 Curriculum

15% of Onslow County residents have student loan debt; 10% of debt holders had student loans in default. 2022

#### Success of Onslow County High School Graduates

• 77% of students who enroll persist to their second year versus 82% in peer counties. 2022

 56% of students who enroll earn a degree or certificate within 6 years versus 60% in peer counties. 2022

#### Top destinations of all college-goers, Fall 2023

- 5,016 of all college-goers attended Coastal Carolina CC
- 535 of all college-goers attended Cape Fear CC
- 281 of all college-goers attended Carteret CC

#### **Degree Credentials Awarded, 2022**

1,614 certificate

1,560 associate

23 bachelor's

#### Postsecondary assets in Jacksonville-New Bern Prosperity Zone sub-region

Public, 4-year or above Public, 2-year

Carteret Community College, Coastal Carolina Community College, Craven Community College, Pamlico Community College

Private not-for-profit, 4-year or above Private not-for-profit, 2-year



 54% of seniors completed the FAFSA in 2023, compared to 62% statewide; 436 more need to complete in 2023 to meet state goal of 80%. 2023

• 67% of graduates reported intentions to enroll in a postsecondary institution versus 73% in peer counties. 2022

 51% of graduates enrolled in a postsecondary institution within 12 months versus 57% in peer counties. 2022

POSTSECONDARY COMPLETION

57% of Onslow County students have parents with no college degree (either 2- or 4-year) versus 48% in peer counties.

#### How students in Onslow County traditional schools are doing:

· 32% of eligible 4-year-olds enrolled in NC Pre-K program, compared to 53% statewide; 837 more needed to meet state goal of 75%. 2023

 28% of 3-8 graders are earning college-and-career-ready scores (level 4) or 5) in reading, compared to 30% statewide; 7,526 more needed to meet state goal of 73%. 2023

 28% of 3-8 graders are earning college-and-career-ready scores (level 4 or 5) in math, compared to 35% statewide; 7,474 more needed to meet state goal of 86%. 2023

• 91% of 9th graders graduate within four years, compared to 87% statewide; 76 more needed to meet state goal of 95%. 2023

• 26% of students are chronically absent from school, compared to 27% statewide; 4,435 less needed to meet state goal of 11%. 2023

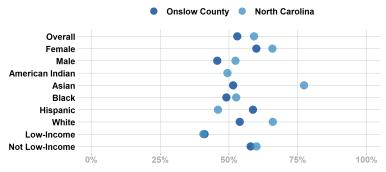


Onslow County has a student-to-school counselor ratio of 485:1 versus 327:1 in peer counties. 2023



2% of students drop out of high school (126 total students), compared to 2% statewide. 2023

#### Postsecondary Enrollment Rates for Select Groups in Onslow County, 2022



Note: Outcomes for groups with less than 10 students, <5% or >95% are not displayed.

6%

11%

#### School Choice

33,127 total students were enrolled in K-12 in Onslow County in the 2022-23 school vear.

Note: This profile focuses on outcomes of students enrolled in district schools.

#### **Access to Postsecondary Credits**

Students in Onslow County completed 5,925 Career & Technical Education (CTE) credentials (1,499 (25%) were industry-valued credentials) and 1,447 concentrations in 2023. The top three CTE concentrations completed include Human Services: Health Science: and Architecture and Construction.

83%



879 high school students took at least one AP test (11%) versus 15% in peer counties (2023).



492 high school students participated in Career & College Promise programs (27%) versus 39% in peer counties (2023).

Charter (0%)

(83%)

(11%)

(6%)

District


Home

Private


# For more information about each indicator, including data sources and methodology, visit:

dashboard.myfuturenc.org/county-data-and-resources/









**COLLEGE & CAREER ACCESS** 

CADEMIC READINESS