

Charlotte

Prosperity Zone Sub-Region

Peer County Type: Rural - Non-Metro Local Education Agencies: 1 (2023)

Charter Schools: 1 (2023)

2030 Proposed Stanly County Attainment Goal: 8,845 (Stretch Goal: 8,986)

2030 State Attainment Goal: 2 million

Population Spotlight

2020 Census: 62,506 2022 Estimate: 64,153 Change: 1.647

Growth Rate

vs. **2.5%** County State



\$58.642 75% Median Home Owners

Household (2022)Income (2022) **State:** 67% State: \$67,516



20.8% Child Poverty

Rate (2022) **State:** 17.2%



12.7% Opportunity

Youth Rate (2022)State: 10.9% (((((p)))) 68%

3.3%

Households with Broadband (2022) **State:** 77%

Unemployment Rate (2022) **State:** 3.7%

Educational Attainment

Stanly County residents ages 25-44, 2022



No Degree .962 58.9%



Have Degree or Credential .257 41.1%

Less than high school

14%

High school graduate (including GED)

Some college, no credential

Short-term credential

degree

Bachelor's dearee

Graduate or professional degree

15% 8% 15% 4% 30% 15%

Note: Numbers may not add up to 100% due to rounding

Top Opportunities for Growth

These three areas represent the biggest opportunities for Stanly County to improve future attainment outcomes.



FAFSA Completion

47% of Stanly County high school seniors complete the FAFSA, below the rural - nonmetro county average of 61%.



School Counselors

Stanly County has a student-to-school counselor ratio of 382:1, above the rural - nonmetro county average of 325:1.



Transition to Postsecondary

52% of Stanly County seniors enroll in postsecondary within 12 months of graduation, below the state average of 58%.

Promising Attainment Practices

The new Promising Attainment Practices Database is a curated, searchable, and filterable collection of about 250 county, region, and state-level initiatives and programs that directly address various components of the state's attainment challenge. The Database allows local and regional initiative leaders and other stakeholders to identify groups across the state who are developing or operating initiatives designed to boost attainment.

Follow link to discover how Stanly County has been meeting local needs:

https://dashboard.myfuturenc.org/promising-attainment-practices/?wdt_search=Stanly

In Charlotte Prosperity Zone Sub-Region:

80.4%

of postsecondary degrees and credentials conferred by regional institutions are

aligned with labor market needs.

Top areas of misalignment:

Business Management & Administration bachelor's

Finance bachelor's

Information Technology bachelor's



.ABOR MARKET ALIGNMENT

4.230 Individuals served in an ApprenticeshipNC program in

UNC and NC Community College Outcomes:

12.495 graduates in 2020

74% of 2016 graduates were employed in NC in 2021

\$45.387 annual average earnings of graduates employed in NC (includes both part-time and full-time jobs)



50% of adults (ages 25-44) in Stanly County earned a family sustaining wage, 2022

Stanly County is served by:

Centralina Workforce Development Board Centralina Regional Council

UNC System College Enrollment

Curriculum 800 760 720 680 2019 2021 2023

Top 3 Five-Star Jobs in **Charlotte Prosperity Zone Sub-**Region

Job Title	Annual Growth
Nurse Practitioners	5%
Data Scientists	4%
Logisticians	4%

Top 3 Employers in Stanly County

Employer	Employment Range
Stanly County Schools	1000+
Atrium Health	500-999
Wal-Mart Associates Ir	nc. 500-999

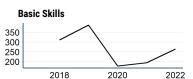
NC Community College Enrollment

Curriculum 1,850 1,800 1 750 1,700 2020 2022

First-time Curriculum Enrollments 560 540 520 500 480

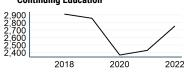
2020

2022



Continuing Education

2018



Adult Learners

Charlotte Sub-Prosperity Zone post-secondary enrollments in NC Community Colleges, Fall 2022

2,910 Basic Skills

29,351 Continuing Education

8.357 Curriculum



11% of Stanly County residents have student loan debt; 9% of debt holders had student loans in default. 2022

Success of Stanly County High School Graduates

- **79%** of students who enroll **persist to their second year** versus **78%** in peer counties. 2022
- 66% of students who enroll earn a degree or certificate within 6 years versus 55% in peer counties. 2022

Top destinations of all college-goers, Fall 2023

- 2,517 of all college-goers attended Stanly CC
- 271 of all college-goers attended Rowan-Cabarrus CC
- 151 of all college-goers attended Montgomery CC

Degree Credentials Awarded, 2022 9,125 bachelor's 6,906 certificate 6,066 associate Postsecondary assets in Charlotte Prosperity Zone sub-region ▲ 4-year public Public, 4-year or above 2-year public Carolinas College of Health Sciences 4-year private University of North Carolina at Charlotte × 2-year or less Public, 2-year private Central Piedmont Community College, Cleveland Community College, Gaston College, Mitchell Community College, Rowan-Cabarrus Community College, South Piedmont Community College, Stanly Community College Private not-for-profit, 4-year or above Belmont Abbey College, Cabarrus College of Health Sciences, Catawba College, Charlotte Christian College and Theological Seminary, Davidson College, Gardner-Webb University, Johnson & Wales University, Charlotte, Johnson C Smith University, Livingstone College, Pfeiffer University Queens University of Charlotte, Wingate Private not-for-profit, 2-year

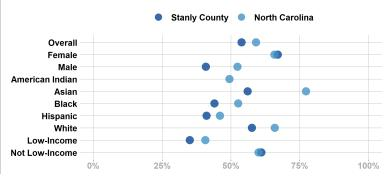
47% of seniors completed the FAFSA in 2023, compared to 62% statewide; 188 more need to complete in 2023 to meet state goal of 80%.

- **69%** of graduates reported **intentions to enroll** in a postsecondary institution versus **68%** in peer counties. 2022
- **52**% of graduates **enrolled in a postsecondary institution** within 12 months versus **52**% in peer counties. 2022



47% of Stanly County students have **parents with no college degree** (either 2- or 4-year) versus **55%** in peer counties.

Postsecondary Enrollment Rates for Select Groups in Stanly County, 2022



Note: Outcomes for groups with less than 10 students, <5% or >95% are not displayed.

How students in Stanly County traditional schools are doing:

- 73% of eligible 4-year-olds enrolled in NC Pre-K program, compared to 53% statewide; 5 more needed to meet state goal of 75%. 2023
- 28% of 3-8 graders are earning college-and-career-ready scores (level 4 or 5) in **reading**, compared to **30%** statewide; 2,304 more needed to meet state goal of **73%.** 2023
- 30% of 3-8 graders are earning college-and-career-ready scores (level 4 or 5) in **math**, compared to **35%** statewide; 2,209 more needed to meet state goal of **86%**. 2023
- 85% of 9th graders graduate within four years, compared to 87% statewide; 60 more needed to meet state goal of 95%. 2023
- 23% of students are chronically absent from school, compared to 27% statewide; 1,047 less needed to meet state goal of 11%. 2023



Stanly County has a **student-to-school counselor ratio** of **382:1** versus **325:1** in peer counties. 2023

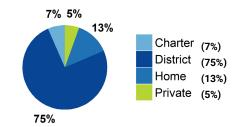


2% of students **drop out of high school** (56 total students), compared to **2%** statewide. 2023

School Choice

11,359 total students were enrolled in K-12 in Stanly County in the 2022-23 school year.

Note: This profile focuses on outcomes of students enrolled in district schools.



Access to Postsecondary Credits

Students in Stanly County completed **2,923 Career & Technical Education (CTE) credentials (637 (22%) were industry-valued credentials) and 485 concentrations** in 2023. The top three CTE concentrations completed include Human Services; Health Science; and Manufacturing.



56 high school students took at least one **AP test (<5%)** versus **8%** in peer counties (2023).



361 high school students participated in Career & College Promise programs (65%) versus 51% in peer counties (2023).

For more information about each indicator, including data sources and methodology, visit:

dashboard.myfuturenc.org/county-data-and-resources/

