

Raleigh-Durham Prosperity Zone Sub-Region

Peer County Type: Rural - Non-Metro Local Education Agencies: 1 (2023)

Charter Schools: 2 (2023)

2030 Proposed Vance County Attainment Goal: 6,312 (Stretch Goal: 6,419)

2030 State Attainment Goal: 2 million

Population Spotlight

2020 Census: 42,570 2022 Estimate: 42,138 Change: -432

Growth Rate

County

-1.0% vs. 2.5% State

\$49.961 59% Median Home Owners Household (2022)Income (2022)

State: 67%

26.2% Child Poverty

Rate (2022) **State:** 17.2%

14.3% Opportunity Youth Rate (2022)

State: 10.9%



63%

Households with Broadband (2022) **State:** 77%

5.8% Unemployment Rate (2022)

State: 3.7%

Educational Attainment

Vance County residents ages 25-44, 2022



No Degree 6.358 66.3%



Have Degree or Credential ,232 33.7%

Less than high school

State: \$67,516

18%

High school graduate (including GED)

Some college, no credential

Short-term credential

Associate dearee

Bachelor's dearee

Graduate or

professional degree

32% 16% 15% 6% 6%

Note: Numbers may not add up to 100% due to rounding

Top Opportunities for Growth

These three areas represent the biggest opportunities for Vance County to improve future attainment outcomes.



Math Performance

14% of Vance County 3-8 graders earn collegeand-career-ready scores in Math, below the rural - non-metro county average of 29%.



High School Graduation

70% of Vance County 9th graders complete high school in 4 years or less, below the rural non-metro county average of 85%.



Chronic Absenteeism

42% of Vance County students are chronically absent from school, above the rural - nonmetro county average of 29%.

Promising Attainment Practices

The new Promising Attainment Practices Database is a curated, searchable, and filterable collection of about 250 county, region, and state-level initiatives and programs that directly address various components of the state's attainment challenge. The Database allows local and regional initiative leaders and other stakeholders to identify groups across the state who are developing or operating initiatives designed to boost attainment.

Follow link to discover how Vance County has been meeting local needs:

https://dashboard.myfuturenc.org/promising-attainment-practices/?wdt_search=Vance

In Raleigh-Durham Prosperity Zone Sub-Region:

76.5%

of postsecondary degrees and credentials conferred by regional institutions are

aligned with labor market needs.

Top areas of misalignment:

Business Management & Administration bachelor's

myFUTURE NC

Health Science below bachelor's Information Technology bachelor's



<u>-ABOR MARKET ALIGNMENT</u>

5.347 Individuals served in an ApprenticeshipNC program in

UNC and NC Community College Outcomes:

19.047 graduates in 2020

65% of 2016 graduates were employed in NC in 2021

\$50.028 annual average earnings of graduates employed in NC (includes both part-time and full-time jobs)

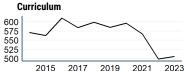


33% of adults (ages 25-44) in Vance County earned a family sustaining wage, 2022

Vance County is served by:

Kerr-Tar Workforce Development Board Kerr-Tar Council of Governments

UNC System College Enrollment



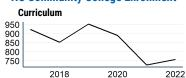
Top 3 Five-Star Jobs in **Raleigh-Durham Prosperity Zone Sub-Region**

Job Title	Annual Growth
Nurse Practitioners	4%
Data Scientists	4%
Statisticians	4%

Top 3 Employers in Vance County

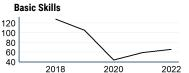
Tunio County	
Employer	Employment Range
Wal-Mart Associates	Inc. 500-999
Variety Wholesalers I	nc 500-999
Vance County Schoo	ls 500-999

NC Community College Enrollment



First-time Curriculum Enrollments





Continuing Education





▲ 4-year public

Adult Learners

Raleigh-Durham Sub-Prosperity Zone post-secondary enrollments in NC Community Colleges, Fall 2022

3,247 Basic Skills

29,217 Continuing Education

9.377 Curriculum



12% of Vance County residents have student loan debt; 10% of debt holders had student loans in default. 2022

Success of Vance County High School Graduates

- 69% of students who enroll **persist to their second year** versus **78%** in peer counties. 2022
- 52% of students who enroll earn a degree or certificate within 6 years versus 55% in peer counties. 2022

Top destinations of all college-goers, Fall 2023

- 1,134 of all college-goers attended Vance-Granville CC
- 117 of all college-goers attended Wake TCC
- 34 of all college-goers attended Durham TCC

0,270 | 0,070 | 10,2

5,278 certificate **5,596** associate

16,200 bachelor's

Postsecondary assets in Raleigh-Durham Prosperity Zone sub-region

Public, 4-year or above

North Carolina Central University, North Carolina State University at Raleigh, University of North Carolina at Chapel Hill

Degree Credentials Awarded, 2022

Public, 2-year

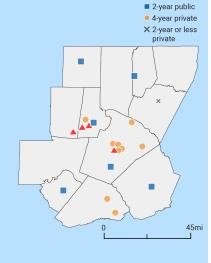
Central Carolina Community College, Durham Technical Community College, Johnston Community College, Piedmont Community College, Vance-Granville Community College, Wake Technical Community College

Private not-for-profit, 4-year or above

Campbell University, Duke University, Heritage Bible College, Meredith College, Saint Augustine's University, Shaw University, Southeastern Baptist Theological Seminary, Southeastern Free Will Baptist Bible College, Watts School of Nursing, William Peace University

Private not-for-profit, 2-year

Louisburg College



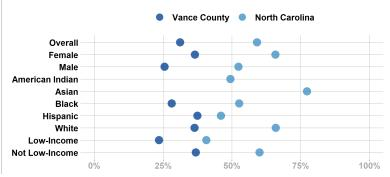
• 55% of seniors completed the FAFSA in 2023, compared to 62% statewide; 52 more need to complete in 2023 to meet state goal of 80%.

- **59%** of graduates reported **intentions to enroll** in a postsecondary institution versus **68%** in peer counties. 2022
- 30% of graduates enrolled in a postsecondary institution within 12 months versus 52% in peer counties. 2022



59% of Vance County students have **parents with no college degree** (either 2- or 4-year) versus **55%** in peer counties.

Postsecondary Enrollment Rates for Select Groups in Vance County, 2022



Note: Outcomes for groups with less than 10 students, <5% or >95% are not displayed.

How students in Vance County traditional schools are doing:

- 66% of eligible 4-year-olds enrolled in NC Pre-K program, compared to 53% statewide; 33 more needed to meet state goal of 75%. 2023
- 15% of 3-8 graders are earning college-and-career-ready scores (level 4 or 5) in **reading**, compared to 30% statewide; 1,675 more needed to meet state goal of 73%. 2023
- 14% of 3-8 graders are earning college-and-career-ready scores (level 4 or 5) in **math**, compared to **35%** statewide; 1,701 more needed to meet state goal of **86%**. 2023
- 70% of 9th graders graduate within four years, compared to 87% statewide; 88 more needed to meet state goal of 95%. 2023
- 42% of students are chronically absent from school, compared to 27% statewide; 1,633 less needed to meet state goal of 11%. 2023



Vance County has a **student-to-school counselor ratio** of **305:1** versus **325:1** in peer counties. 2023

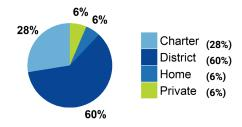


8% of students **drop out of high school** (113 total students), compared to **2%** statewide. 2023

School Choice

8,110 total students were enrolled in K-12 in Vance County in the 2022-23 school year.

Note: This profile focuses on outcomes of students enrolled in district schools.



Access to Postsecondary Credits

Students in Vance County completed **678 Career & Technical Education (CTE) credentials (27 (4%) were industry-valued credentials) and 134 concentrations** in 2023. The top three CTE concentrations completed include Human Services; Law, Public Safety, Corrections, & Security; and Agricultural, Food, & Natural Resources.



Less than 10 high school students took at least one AP test (NA) versus 8% in peer counties (2023).



52 high school students participated in Career & College Promise programs (22%) versus 51% in peer counties (2023).

For more information about each indicator, including data sources and methodology, visit:

dashboard.myfuturenc.org/county-data-and-resources/

